



## LIBRARY & INFORMATION CENTRE

PACKT: SUBSCRIPTION - ACCESS METHOD

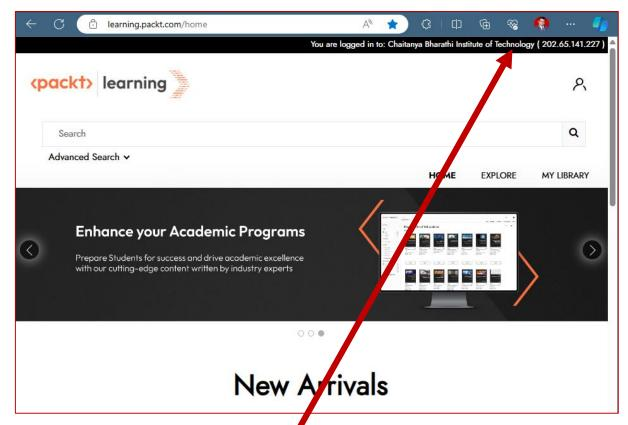


URL: https://learning.packt.com/home

PACKT - Database Access Method - Remote Access Setup.

Open the URL: <a href="https://learning.packt.com/home">https://learning.packt.com/home</a>

From any Computer / Laptop / Mobile Connected in Campus LAN / INTERNET / WiFi



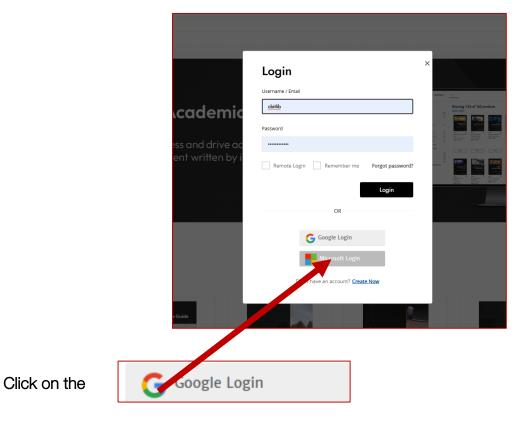
The above Window Opens with Institute Name on Right Top of the Window

i.e. Chaitanya Bharathi Institute of Technology.

This will confirm that you are authorised to Access the Resource.



A New Login Window Appears on the Screen:



A New Google Login Window appears on the Screen



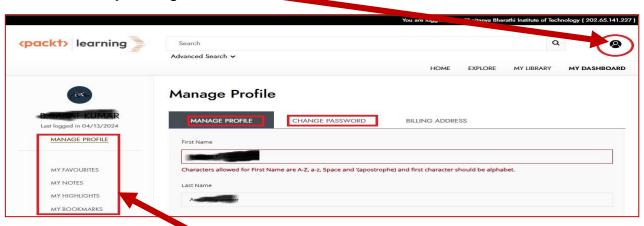
Enter your CBIT Domain Email Account Password



New Window open - Click on Continue



Check Your Profile by clicking on Profile



You can Manage your Profile, Access your Notes, Bookmarks, Favourites etc

Then your email is registered and you can access the PACKT Resources from anywhere.

## Note:

- 1. If you have already Login to your domain email account on the computer, you need not enter the password again
- 2. All the Users are informed to access the Resource by login with your individual ID

Prepared & Circulated by

DR. C. SRIKANTH REDDY, LIBRARIAN-CBIT

-----

## Dear User,

Please Follow the above steps and Access the Resource, if you need any further clarification, Contact the Librarian through email

Thanks

Happy Learning

Dr. Srikanth Reddy, Librarian-CBIT